





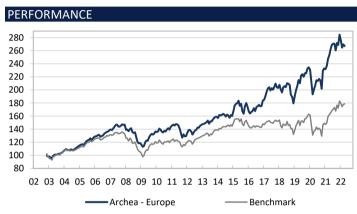
April 2022

FUND MANAGER'S COMMENTS

In April, the financial markets were characterized by high volatility and ended the month mixed. In the eurozone, inflation reached a new record in April at 7.5% for the year. Add to that the war in Ukraine, which continues to push up commodity prices, not to mention the very tough lockdowns in Shanghai, which are accelerating supply chain shortages. Against this backdrop, the Eurostoxx 50 (SX5P) gained 0.41% this month while the CAC40 lost 1.89% and our fund 0.98%, respectively.

This month, we strengthened three positions: Holcim, Swatch, and Volkswagen.

Outlook: We maintain our allocation to equities. In the coming months, inflation, the development of the conflict in Ukraine and the health situation (lockdown) in China and its impact must be taken into account. On the other hand, we have to analyse whether the companies we hold can pass on their increased costs to customers. In this period of uncertainty, we continue to favour defensive stocks with good yields that have fulfilled their role as safe-havens.



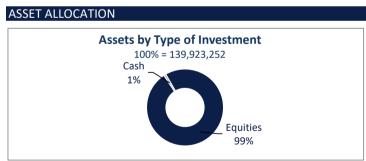
	Archea Europe	Benchmark
Since 19.11.2002	167.73%	78.57%
YTD	-6.15%	-2.42%
April 2022	-0.98%	0.41%

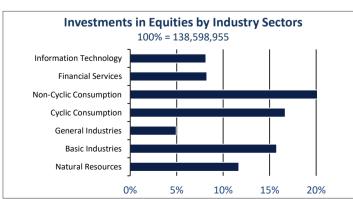
SUMMARY NAV PER 29.04.2022 267.09 **REF CURRENCY / TYPE OF SHARES EUR / CAPITALISATION -B1** AUM OF COMPARTMENT (EUR) 139,923,252 DATE OF INCEPTION 12.11.2002 **ISSUE PRICE EUR 100** UCITS V / Luxembourg TYPE / DOMICILE **FUND MANAGER** Bellatrix Asset Management SA **CUSTODIAN BANK** Banque de Luxembourg SA **REGISTRAR European Fund Administration AUDITOR PWC** ISIN LU0159350494 **TELEKURS** 1,529,808 **BLOOMBERG** PAEBALR LX MANAGEMENT FEE 1.5% **BENCHMARK** * SX5P LU, BE, FR, CH, DE **DISTRIBUTION COUNTRIES**

* 50% SX5P, 50% BERPG2 till 31.12.2017

Performance History

in %	2002 STD	2002	2004	2005	2006	2007	2008 20	2000	2009 2010	2011	2012	2013	2014	2015	2016	2017	2018	2019	2020	2021	Perfo	rmance
111 /0		2003						2009												YTD	Total	Annualise
Archea Europe	-1.5	8.0	7.7	11.8	8.3	6.1	-19.1	14.8	5.3	-9.8	13.2	8.4	0.6	9.1	5.2	10.5	-11.7	30.7	-0.7	-6.2	167.7	5.2
Benchmark	-1.6	7.5	5.0	11.5	5.5	1.6	-20.7	15.1	1.0	-3.3	8.8	7.8	4.3	2.9	-0.6	2.9	-13.1	23.3	-8.7	-2.4	78.6	3.0





Currencies	EUR	72.27%
	CHF	22.07%
	GBP	5.66%
	USD	0.00%

Top 15 equity positions

LVMH	8.7%
Air Liquide SA	7.8%
L'Oréal SA	6.5%
TotalEnergies SE	5.3%
UCB	5.1%
Sanofi-Aventis SA	4.7%
Pernod-Ricard	4.6%
Siemens AG Reg	3.9%
Logitech Intl	3.6%
SAP AG	3.5%
WDP	3.4%
Solvay SA	3.3%
Shell PLC	3.2%
Michelin SA B Reg	3.2%
Rio Tinto	3.2%

The manager's comments are views expressed by Bellatrix Asset Management SA. Periodic reports, the issue prospectus and a simplified prospectus are available on request from Bellatrix Asset Management SA or from the registrar of the Fund. This information leaflet must not be considered as an offer to buy or sell shares. In order to constitute an offer, this document must be accompanied by the prospectus and the simplified prospectus of the fund and its recent periodic reports. Although drawn from reliable sources, the figures in this document have not been audited. The past performance of the fund cannot be guaranteed and does not imply future developments of the NAV. The NAV of the portfolio depends on market developments. Returns are calculated net of fees.