





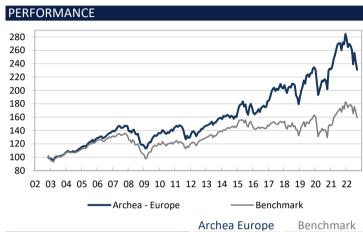
September 2022

FUND MANAGER'S COMMENTS

We were a bit apprehensive about the month of September. Well, he lived up to his reputation by having his worst month in 20 years. Against this backdrop, the Eurostoxx 50 Index (SX5P) and the CAC 40 ended down -4.85% and -5.92%, respectively. As a result, our fund lost -4.61%. September was characterized by inflation and violent reactions from the Fed and the ECB, the energy crisis, and rising consumer prices.

This month we reduced our exposure to LVMH while strengthening Novartis. We also sold our entire position in Michelin to increase our holdings of Volkswagen.

Outlook: In the coming months, we will focus on defensive segments to limit risk. In other words, we'll add to quality dividend stocks while slightly reducing growth stocks. Finally, we maintain an extensive diversification in the composition of our portfolio.



	Archea Europe	Benchmark
Since 19.11.2002	131.74%	59.67%
YTD	-18.77%	-12.74%
September 2022	-4.61%	-4.85%

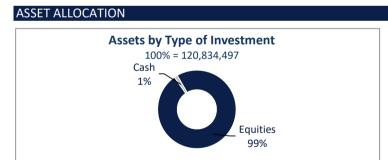
SUMMARY NAV PER 30.09.2022 231.18 **REF CURRENCY / TYPE OF SHARES** EUR / CAPITALISATION -B1 **AUM OF COMPARTMENT (EUR)** 120.834.497 DATE OF INCEPTION 12.11.2002 **ISSUE PRICE EUR 100** TYPE / DOMICILE UCITS V / Luxembourg Bellatrix Asset Management SA **FUND MANAGER CUSTODIAN BANK** Banque de Luxembourg SA **REGISTRAR European Fund Administration AUDITOR** PWC. LU0159350494 ISIN **TELEKURS** 1,529,808 **BLOOMBERG** PAEBALR LX **MANAGEMENT FEE** 1.5% **BENCHMARK** * SX5P

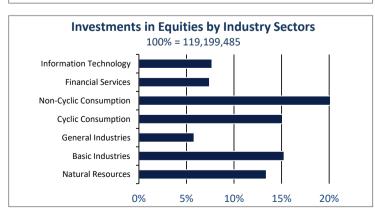
LU, BE, FR, CH, DE * 50% SX5P. 50% BERPG2 till 31.12.2017

Performance History

in %	2002	'03	'04	'05	'06	'07	100	'00	110	11.1	112	112	11.4	11.5	'16	'17	110	110	'20	'21	2022	Performance	
111 /0	STD	03	04	03	00	07	08	09	10	11	12	13	14	13	10	17	10	19	20	21	YTD	Total	Annualised
Archea Europe	-1.5	8.0	7.7	11.8	8.3	6.1	-19.1	14.8	5.3	-9.8	13.2	8.4	0.6	9.1	5.2	10.5	-11.7	30.7	-0.7	22.2	-18.8	131.7	4.3
Benchmark	-1.6	7.5	5.0	11.5	5.5	1.6	-20.7	15.1	1.0	-3.3	8.8	7.8	4.3	2.9	-0.6	2.9	-13.1	23.3	-8.7	22.8	-12.7	59.7	2.4

DISTRIBUTION COUNTRIES





Currencies	EUR	69.14%
	CHF	24.15%
	GBP	5.80%
	USD	0.91%

Top 15 equity positions

LVMH	8.2%
L'Oréal SA	7.1%
Air Liquide SA	7.1%
TotalEnergies SE	6.3%
Siemens AG Reg	4.7%
Pernod-Ricard	4.6%
Roche	4.2%
Shell PLC	3.9%
UCB	3.9%
Sanofi-Aventis SA	3.8%
SAP AG	3.5%
Solvay SA	3.4%
Logitech Intl	3.2%
Rio Tinto	3.2%
Novartis	3.2%

The manager's comments are views expressed by Bellatrix Asset Management SA. Periodic reports, the issue prospectus and a simplified prospectus are available on request from Bellatrix Asset Management SA or from the registrar of the Fund. This information leaflet must not be considered as an offer to buy or sell shares. In order to constitute an offer, this document must be accompanied by the prospectus and the simplified prospectus of the fund and its recent periodic reports. Although drawn from reliable sources, the figures in this document have not been audited. The past performance of the fund cannot be guaranteed and does not imply future developments of the NAV. The NAV of the portfolio depends on market developments. Returns are calculated net of fees.